AiM Infotech

# Hydra EMS Nemesis 2.5 and 2.6 ECU

### Release 1.03



ECU						2	2	
		J	l	2	C	=	ł	
		-	1	1	`	-	ľ	





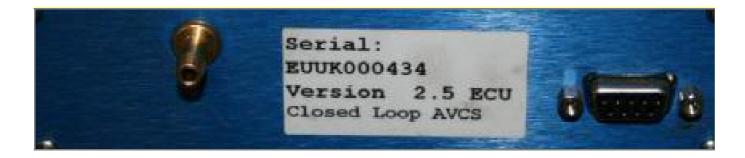
# 1 Supported models

This tutorial explains how to connect Hydra EMS ECUs to AiM devices. Supported models are:

•	Hydra EMS	Nemesis	2.5
٠	Hydra EMS	Nemesis	2.6

# 2 Wiring connection

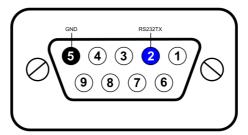
Hydra EMS Nemesis ECUs feature a serial communication protocol on the DB9 female connector placed rear on the ECU as shown here below.





# 2.1 Wiring connection of Hydra EMS Nemesis 2.5

Here below is DB9 female connector pinout and connection table of Hydra EMS Nemesis 2.5 ECU.

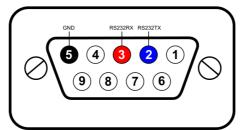


DB9 connector pin	
2	
5	

Pin function RS232TX GND **AiM cable label** RS232RX GND

# 2.2 Wiring connection of Hydra EMS Nemesis 2.6

Here below is DB9 female connector pinout and connection table of Hydra EMS Nemesis 2.6 ECU.



#### **DB9 connector pin**

2			
3			
5			

Pin functionAiM cable labelRS232TXRS232RXRS232RXRS232TXGNDGND

InfoTech



# 3 AiM device configuration

Before connecting the ECU TO AiM device set this up using AiM Race Studio software. The parameters to select in the device configuration are:

- ECU manufacturer "Hydra\_EMS"
- ECU Model:
  - o "Nemesis\_2.5" or
  - o "Nemesis\_2.6"

# <mark>4</mark> Available channels

Channels received by AiM devices connected to "Hydra EMS" "Nemesis\_2.5" or "Nemesis\_2.6" protocol are the same also if the channel name can be slightly different as specified in the following table:

ID	CHANNEL NAME	FUNCTION
ECU_1	HYDRA_RPM	RPM
ECU_2	HYDRA_WHEELSPD	Wheel speed
ECU_3	HYDRA_OILPRESS	Oil pressure
ECU_4	HYDRA_OILTEMP	Oil temperature
ECU_5	HYDRA_WATERTEMP	Engine coolant temperature
ECU_6	HYDRA_FUELPRESS	Fuel pressure
ECU_7	HYDRA_BATTVOLT	Battery supply
ECU_8	HYDRA_THROTANG (2.5) or HYDRA_TPS (2.6)	Throttle position
ECU_9	HYDRA_MANIFPRESS (2.5) or HYDRA_MAP (2.6)	Manifold air pressure
ECU_10	HYDRA_AIRCHARGETEMP (2.5) or HYDRA_AIRTEMP (2.6)	Intake air temperature
ECU_11	HYDRA_EXHTEMP	Exhaust temperature
ECU_12	HYDRA_LAMBDA	Lambda value
ECU_13	HYDRA_FUELTEMP	Fuel temperature
ECU_14	HYDRA_GEAR	Engaged gear
ECU_15	HYDRA_ERRORFLAG (2.5) or HYDRA_ERRORS (2.6)	Errors